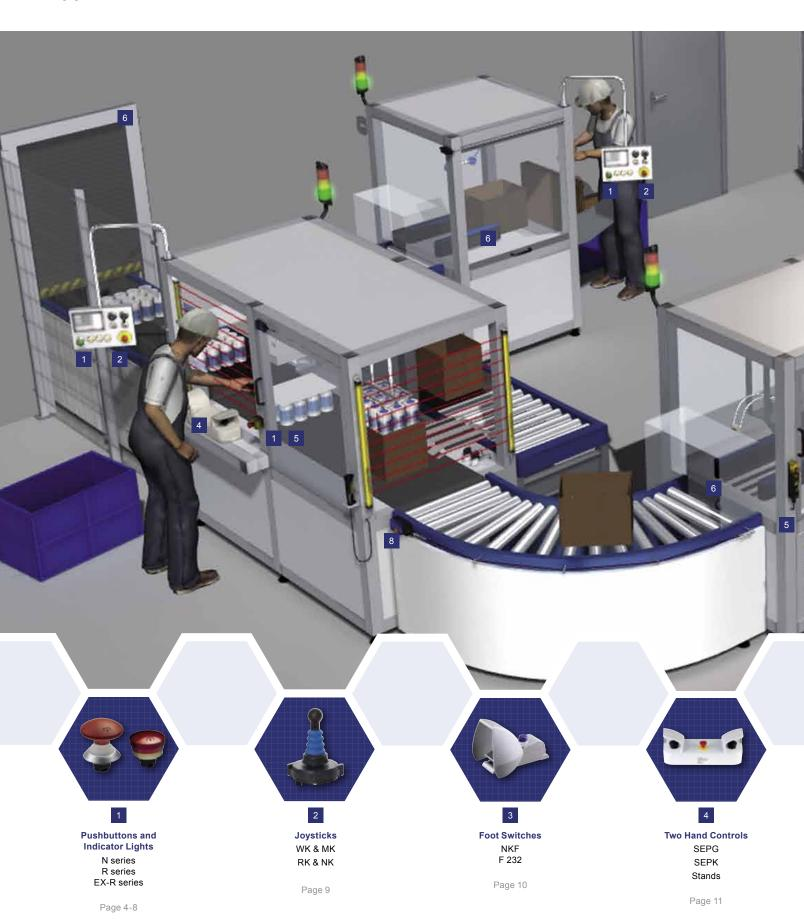
Controls and Automation Products

GK-A 2019: Product line overview





Application Finder





Page 17

S SCHMERSAL


Pushbuttons & Indicator Lights:

The devices consist of an operator head and a mounting flange. The modular system allows up to 3 contact blocks and light elements to be attached to the mounting flange, allowing the installer to configure a variety of contact arrangements for each operator element. Both the mechanical systems and the electrical components are of heavy-duty design.

The devices are intended for 22.3 mm diameter holes. The use of an adapter ring makes it possible to easily mount devices in a 30.5 mm installation diameter without needing additional sealing on the front panel of the machine to seal the installation hole.

Schmersal has developed several series of control devices and indicator lights with distinct features:

Typical pushbutton assembly



N Series IP69K rating and Hygienic design

Series N was originally developed for the specific requirements of Protection class IP69K. This means that even when cleaned on a regular basis using high-pressure, high temperature cleaners they have an extended service life. They were also designed on the basis of the general design concepts for hygienic construction of food processing machinery (EN 1762-2), from food safe materials and designed with sooth surfaces and gradual transitions. Typical applications include food processing, pharmaceutical, petrochemical, and medical industries. Due to their resistance to spray water, they are deployed in outdoor applications such a municipal vehicles, car washes, and in maritime areas. In addition, these devices are clean room approved.

The materials used in construction of these control devices and indicator lights are durable and chemical resistant; chromium plated ABS plastic fittings, thermoplastic operators, and pliable seals are available in white, black, or blue color.

R Series Robust metal pushbuttons

When designing control panels on machines that will be working under particularly harsh conditions, it is advisable to use the R product portfolio. The "R" stands for "robust", which represents the main feature of this switchgear. The R series is resistant to mechanical loading and you can also operate it easily when wearing gloves.

Typical application include material handling systems, packaging machinery, chemical processing equipment, robot cells, folding or brake presses, filter presses, punching machines, printing machines, injection molding, palletizers, and other packaging equipment

The materials used in construction of these control devices and indicator lights are durable and are heat and chemical resistant: die cast aluminum fittings, glass or thermoplastic lens covers. Versions are available with protective membranes to prevent scratches in abrasive environments.

EX-R Series For explosive atmospheres

When designing control panels on machines that generate or will be exposed to potentially explosive or flammable gaseous or dust born atmospheres, there are requirements to limit ignition sources. Schmersal has developed devices that are intrinsically safe, meaning they are lower voltage and do not generate heat above 135°C; they do not provide suitable energy to ignite most gas environments. They are also IP65 rated, to prevent dust intrusion into the electrical contact area. These pushbuttons are ATEX rated for use in Zone 1 and 2 gas environments and Zone 21 and 22 dust environments.

Typical applications include gas environments of printing machines, paint spray-ing plants, and petrochemical industry, and dust areas of grain mills, powder coating machines, and the textile industry, among others.

The materials used in construction of these control devices and indicator lights are durable and are heat and chemical resistant; chrome plated brass, coated brass buttons, thermoplastic lens covers.


In the ATEX directive 1999/92/EG, the zones are defined in the following way: Zone 1: "A place in which an explosive Zone 21: "A place in which an explosive

atmosphere consisting of a mixture with air or flammable substances in the form of gas, vapor or mist is likely to occur in normal normal operation occasionally." operation occasionally."

Zone 2: "A place in which an explosive atmosphere consisting of a mixture with air or flammable substances in the form of gas, vapor or mist is not likely to occur in normal operation but, if it does occur, will persist for a short period only."

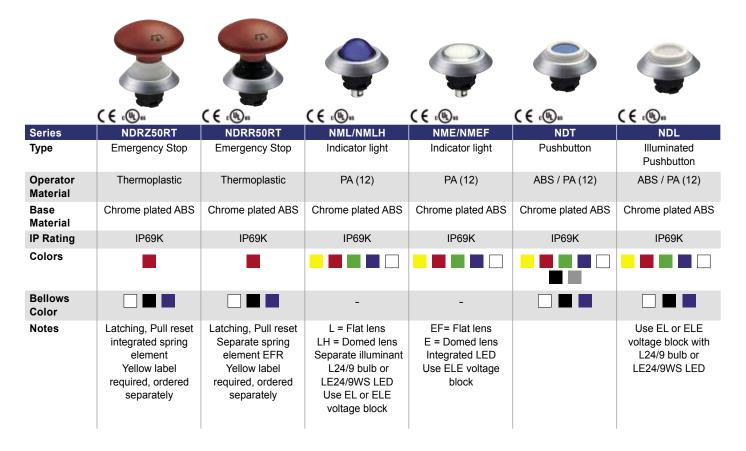
atmosphere in the form of a cloud of combustible dust in air is likely to occur in

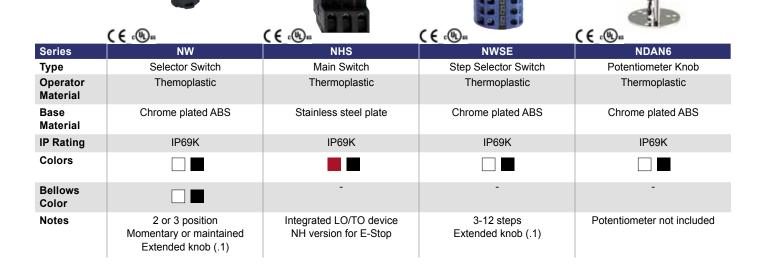
Zone 22: "A place in which an explosive atmosphere in the form of a cloud of combustible dust in air is not likely to occur in normal operation but, it does occur, will persist for a short period only."



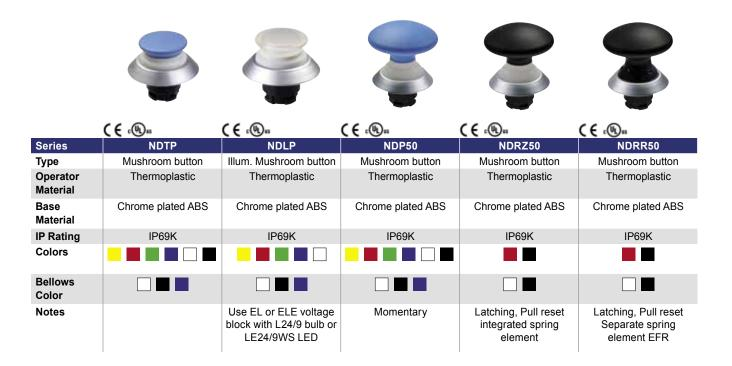
IP69K Test: 175° F Steam at 1450psi

Pushbuttons & Indicator Lights: N Series





Pushbuttons & Indicator Lights: N Series



Terminal Blocks



Pushbuttons & Indicator Lights: R Series













	(€ ເ∰ւս	(€ :∰:	(€ ۥ∰،	(€ c∰ss	(€ c®us	(€ ۥۥۥۥ
Series	RDRZ45RT	RM	RDT/RDM	RDL/RDLM	RDP40/RDR45	RW
Type	Emergency Stop	Indicator light	Pushbutton	Illuminated button	Mushroom button	Selector Switch
Operator Material	Aluminum	Glass (Flat) / PA (Domed)	Aluminum	Glass Lens	Aluminum	Thermoplastic
Base Material	Aluminum	Aluminum	Aluminum	Aluminum	Aluminum	Aluminum
IP Rating	IP65	IP65	IP65	IP65	IP65	IP65
Colors						
Notes	Latching, Pull reset integrated sping element Yellow label required, ordered separately	LF & EF= Flat lens LH & EH = Domed lens L = Use RL- DEWS24 or RL voltage block with LE24/9WS LED E = Use RL voltage block	M = with membrane	M = with membrane L = Use RL- DEWS24 or RL voltage block with LE24/9WS LED	40 - Momentary 45 - Latching, pull reset	2 or 3 position momentary or maintained extended knob (.1)

Terminal Blocks











	(€ №.,	(€ ເ®s	(€ №.,
Series	RS	RWSE	RDAN6
Type	Keyed Selector Switch	Step Selector Switch	Potentiometer Knob
Operator Material	Aluminum Key barrel	Thermoplastic	Thermoplastic
Base Material	Aluminum	Aluminum	Aluminum
IP Rating	IP65	IP65	IP65
Colors	Metal (silver)		
Notes	2 or 3 position momentary or maintained	2-12 steps Extended knob (.1)	Potentiometer not included

	(€ :∰::	(€ :₩:
Series	RF	RL
Type	Contect Element	Light terminal
Position	1, 2, or 3	3 (center)
Options	RF10 = 1 NC RF03 = 1 NO	RL (for bulb) RLDEWS24 (white LED)

Pushbuttons & Indicator Lights: EX-R Series











	(€	C€	(€	(€	(€
Series	EX-RDRZ45RT	EX-RMLH	EX-RDT/EX-RDM	EX-RDL/EX-RDLM	EX-RDP40/EX-RDR45
Туре	Emergency Stop	Domed Indicator light	Pushbutton	Illuminated button	Mushroom button
Operator Material	Coated brass	Thermoplastic lens	Coated brass	Thermoplastic lens	Coated brass
Base Material	Chrome plated brass	Chrome plated brass	Chrome plated brass	Chrome plated brass	Chrome plated brass
IP Rating	IP65	IP65	IP65	IP65	IP65
Colors					
ATEX zones	1, 2, 21, 22	1, 2, 21, 22	1, 2, 21, 22	1, 2, 21, 22	1, 2, 21, 22
Notes	Latching, Pull reset integrated sping element Yellow label required, ordered separately	Use EX-RLDEWS24	M = with membrane	M = with membrane Use EX-RLDEWS24	40 - Momentary 45 - Latching, pull reset

Terminal Blocks





	((((
Series	EX-RW	EX-RS	
Туре	Selector Switch	Keyed Selector Switch	
Operator Material	Thermopastic	Aluminum Key barrel	
Base Material	Chrome plated brass	Chrome plated brass	
IP Rating	IP65	IP65	
Colors		Metal (silver)	
ATEX zones	1, 2, 21, 22	1, 2, 21, 22	
Notes	2 or 3 position momentary or maintained extended knob (.1)	2 or 3 position momentary or maintained	





	(€ ۥۥۥۥ	(€ t@s
Series	EX-RF	EX-RLDE
Туре	Contect Element	LED Light terminal
Position	1, 2, or 3	3 (center)
Options	EX-RF10 = 1 NC EX-RF10.1 = 1 NC EX-RF03 = 1 NO EX-RF03.1 = 1 NO	EX-RLDEWS24 (white)



Joysticks

Schmersal offers a series of industrial grade joysticks suitable for 22.5 mm or 30.5 mm diameter mounting.

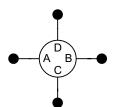
Models are available with up to four switch positions/actuating directions with up to eight contacts (two contacts actuated in each direction).

A variety of sealing bellows options make them suitable for especially harsh industrial applications, including outdoor usage with UV resistance and operable temperatures of -25 °C to +80 °C, or hygienic applications requiring IP69K Rating for high temp/high pressure wash downs.

Joysticks are available with two actuation types:

- Maintained switch, locks into place with return to center (rest/neutral) position by touch.
- Momentary switch, returns to center rest/neutral) position by spring force

Models are available with either one, or can mix the two styles.



				(€ t@s	NEW (€ @	NEW (€ c® s
Series	MKT	MKS	WKT	WKS	RK	NK
Туре	Spring Returned	Maintained	Spring returned	Maintained	Spring returned	Spring returned
Mounting Diameter	22.3 mm	22.3 mm	30.5 mm	30.5 mm	22.3 mm	22.3 mm
Mounting Type	Lock nut	Lock nut	Mounting flange	Mounting flange	Lock nut	Lock nut
Material	Stainless steel shaft duroplast knob	Stainless steel shaft duroplast knob	Stainless steel shaft duroplast knob			
Shaft Length	77 mm	77 mm	90 mm	90 mm	85 mm	85 mm
Bellows Options	Rubber WKT-19.4 Rubber WKT-19.3 Silicone WKT-26 Silicone (IP69K)	Silicone (IP69K)	Silicone (IP69K)			

MK & WK Directions and contact variants

0.1101 0 0 11100	00 10011001100			
А	В	С	D	PN Suffix
1 NO	1 NO			A32
1 NC	1 NC			A32/401
2 NO	2 NO			B32
1 NC & 1 NO	1 NC & 1 NO			B32/1x401
2 NO	2 NO			C32
1 NO	1 NO	1 NO		C42
1 NO	1 NO	1 NO	1 NO	C52
1 NC	1 NC	1 NC	1 NC	C52/2x401
4 NO	4 NO			E32
4 NC	4 NO			E32/404
4 NC	4 NC			E32/800
2 NO	2 NO	2 NO	2 NO	E52
1 NC & 1 NO	1 NC & 1 NO	2 NO	2 NO	E52/206
2 NC	2 NO	2 NO	2 NO	E52/206.1
1 NC & 1 NO	1 NC & 1 NO	1 NC & 1 NO	1 NC & 1 NO	E52/2x401

RK & NK Directions and contact variants

Α	В	С	D	PN Suffix
1 NO	1 NO			21
2 NO	2 NO			22
1 NO	1 NO	1 NO	1 NO	41
2 NO	2 NO	2 NO	2 NO	42

Foot Switches

Foot switches are used to start and stop operations and production processes on machinery and equipment where operation by hand is not possible. Safety foot switches can also be used as enabling switches when carrying out set-up, retrofit or service processes where the machine will run with safety guards open.

Typical applications include metal forming machines, woodworking machines, and machinery for packaging and textile industries.

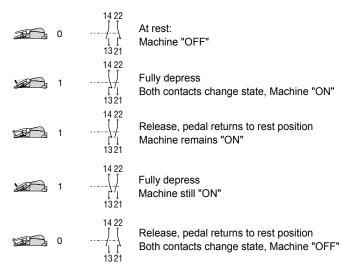
NKF Series

The NKF foot switch is a compact, low profile design, offering one, two or three pedals. The rugged ABS plastic foot switch is available with snap-action change-over contacts, or NO contacts – up to two contacts per pedal. Standard with two meter pre-wired cable, other custom colors and pedal configurations are available.

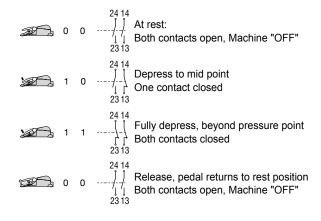
F 232 Series

Foot switches of the F-232 series are available as single or dual pedal versions. The FH-232 series are available with an optional, ergonomic protective shield to protect against unintentional operation. The powder-coated, robust die-cast enclosures are resistant to high mechanical loads. The 232 series foot switches are available with slow action (T) or snap action (Z) contacts, with 2 or 4 NO/NC contact per pedal. Optional functions include a pressure point (staggered) operation or a bi-stable (start/stop) function. Custom housing colors are also available.

F-232 options: Start/stop function (F)



Staggered contacts with 3 position actuation (HD)





110



110





110



(E)

	(E (@)"	(E :(10)"	(E :(0):	(E (@)"	(E :(10)"
Series	NKF	NKF2	NKF3	F 232	2F 232
Туре	Single pedal	Two pedal	Three Pedal	Single pedal	Two pedal
Housing Material	Thermoplastic	Thermoplastic	Thermoplastic	Aluminum die-cast	Aluminum die-cast
Pedal Material	Thermoplastic	Thermoplastic	Thermoplastic	Thermoplastic	Thermoplastic
Dimensions	77 x 49 x 123 mm	215 x 49 x 138 mm	351 x 49 x 150 mm	170 x 189 x 274 mm	295 x 189 x 274 mm
IP Rating	IP67	IP67	IP67	IP65	IP65
Contacts	1PW (1 Changeover) 2PW (2 Changeover) 10 = 1 NO 20 = 2 NO	1PW (1 Changeover) 2PW (2 Changeover) 10 = 1 NO 20 = 2 NO (all pedals same)	1PW (1 Changeover) 2PW (2 Changeover) 10 = 1 NO 20 = 2 NO (all pedals same)	11 = 1 NO & 1 NC 02 = 2 NC 20 = 2 NO 22 = 2 NO & 2 NC 04 = 4 NC 40 = 4 NO	11 = 1 NO & 1 NC 02 = 2 NC 20 = 2 NO 22 = 2 NO & 2 NC 04 = 4 NC 40 = 4 NO
Options	Cable from left, back, or right	Cable from left, back, or right	Cable from left, back, or right	Protective hood (H) HD = Staggered contacts with 3 position actuation F = start/stop function	Protective hood (H) HD = Staggered contacts with 3 position actuation F = start/stop function

110

Two Hand Controls

Two-hand control panels are designed as such so the operators need both hands at the same time to start a hazardous movement. This forces operators to keep their hands in the same place which means that they cannot reach into the danger zone while the system is carrying out the hazardous movement.

These two-hand control panels are fitted with an Emergency Stop button that complies with EN ISO 13850. It is also possible to mount up to eight additional command and signaling devices to the center console. Apart from this, there are guard hoods over the operating elements, which prevent people from circumventing the protection function using their hands, elbows, stomach, hips, thighs or knees. It is also not possible to operate from the back of the control panels.

The main areas of application for two-hand controls are presses and stamping units in the metal processing or powder metallurgy industries as well as similar machines and systems that involve manual insertion and removal operations. These include printing and paper processing machines, rubber and plastics processing machines, machines involved in the chemical industry and assembly plants.



Stands





	(€ ₀∰₀₅	(€ ₀∰₀₅
Series	SEPK	SEPG
Type	Two hand control with hooded buttons	Two hand control with hooded buttons
Material	Thermoplastic	Die cast alloy
IP Rating	IP64	IP65
E-Stop	ADRR40RT	EDRR40RT
Palm Buttons	50 mm dia, black	50 mm dia, black
Buttons	1 NO & 1 NC	1 NO & 1 NC
Connection	Screw terminals	Screw terminals
Notes	8 knockouts for additional control or signal devices	8 knockouts for additional control or signal devices



STP02.1.1



STP02.4.1



STPLC-1

Control Stations

Ergonomic operation of the main machine functions at the human-machine interface is a key factor in safety. The control units should be mounted as close as possible to the safety doors so that operators have an overview of the process. BDF Series control units meet this requirement. This series has been designed for mounting onto the commercially available aluminum profile systems of machine enclosures and you can quickly attach them and integrate them in the ambient structure. Machine builders can use the BDF range to represent the most common operator functions like Emergency Stop, ON/OFF, Forwards/Backwards, Operating Mode Selection, display of operating status conditions or error messages, etc.



The BDF200 Universal (-2875 variant) is field customizable, with several positions that can be adapted to become pushbuttons, illuminated pushbuttons or indicator lights of various colors. Choices are made by wiring and the application of various colored lens caps. Base models include:

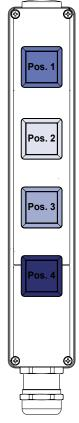
All 4 positions customizable E-Stop and 3 customizable positions E-Stop, keyed selector and 2 customizable positions.

Operator Options:

Operator Options:					
	PN	Туре	Options	POS	
	NH	E-Stop	Red button with yellow	POS1 only	
	NHK	E-Stop with collar	Red button with yellow	POS1 only	
Name of the last	DT	Pushbutton		All	
	LT	Illuminated pushbutton		All	
	PT	Mushroom button		All	
	LM	Signal light		All	
	WS	Selector, maintained	2 or 3 position		
	WT	Selector, momentary	2 or 3 position	POS2, POS3	
	WTS	Selector, mixed	3 position		
The state of the s	SW	Keyed selector switch	2 position, maintained or momentary	POS2, POS3	







M330 series

This series is a heavy duty version of standard full size European Norm switches. They are IP65 and thus suitable for low-pressure water spray. In addition they have seawater-proof bodies with stainless steel or surface protected external metal parts. The body and actuator seals are resistant to most oils and gasoline.

Universal Series U 431,432,433 & 434

This series features slow action 1, 2, 3, and 4 contact models with field convertible NO and or NC contacts. In addition the switching point is field adjustable. Optionally, models are available with low temperature (-30°C) contacts, add -1252 to part number. These switches are







(€ .(W).s








	C C 1(41)11	C C INC.	C C 1(41)11	C C 1(41)11	C C INTERNA
Series	M330	U431	U432	U433	U434
Material	Die cast alloy	Die cast alloy	Die cast alloy	Die cast alloy	Die cast alloy
Dimensions	40 x 76 x 40 mm	58 x 62 x 50 mm	80 x 62 x 50 mm	105 x 62 x 50 mm	127 x 62 x 50 mm
IP Rating	IP65	IP65	IP65	IP65	IP65
Connections	Screw Terminals	Screw Terminals	Screw Terminals	Screw Terminals	Screw Terminals
Actuation	Snap Action	Slow Action	Slow Action	Slow Action	Slow Action
Contacts	1 NO & 1 NC	1 NO 1 NC	2 NO 2 NC 1 NO & 1 NC	3 NO 3 NC 1 NO & 2 NC 2 NO & 1 NC	4 NO 4 NC 1 NO & 3 NC 3 NO & 1 NC 2 NO & 2 NC
Options	LED (G24)	Low temperature (-1252)	Low temperature (-1252)	Low temperature (-1252)	Low temperature (-1252)
Actuators	S plunger 2S telescopic plunger 3S side plunger R roller plunger R side roller plunger K offset roller lever 3K angle roller lever AF spring rod 4D forked roller lever H roller lever 2H resin leaf-spring 3H large roller on lever 4H spring rod on shaft 6H steel leaf-spring 7H adj lever with roller 8H roller on short lever 9H steel rod lever 10H adj plastic rod lever	S plunger K offset roller lever H roller lever 2H resin leaf-spring 3H large roller on lever 4H spring rod on shaft 6H steel leaf-spring 7H adj lever with roller 8H roller on short lever 9H steel rod lever 10H adj plastic rod lever	S plunger K offset roller lever H roller lever 2H resin leaf-spring 3H large roller on lever 4H spring rod on shaft 6H steel leaf-spring 7H adj lever with roller 8H roller on short lever 9H steel rod lever 10H adj plastic rod lever	S plunger K offset roller lever H roller lever 2H resin leaf-spring 3H large roller on lever 4H spring rod on shaft 6H steel leaf-spring 7H adj lever with roller 8H roller on short lever 9H steel rod lever 10H adj plastic rod lever	S plunger K offset roller lever H roller lever 2H resin leaf-spring 3H large roller on lever 4H spring rod on shaft 6H steel leaf-spring 7H adj lever with roller 8H roller on short lever 9H steel rod lever 10H adj plastic rod lever

T/M 015, 016 & 017 Series

This series features snap action and/or slow action contacts in 2, 3 & 4 contact configurations. Slow action models are available with over lapping contacts. As an option, blow out magnets are available for switching up to 1A at 220v DC. These switches are IP65 rated and feature 3 conduit entries for flexibility in installation.





CE





CE






CE

Series T/M015 T016 T/M017 T422 T/M441 Material Die cast alloy Die cast alloy Die cast alloy Cast Iron Cast Iron 71 x 106 x 63 mm 99 x 106 x 63 mm **Dimensions** 75 x 67 x 43 mm 105 x 67 x 43 mm 130 x 67 x 43 mm IP Rating IP65 IP65 IP65 IP65 IP65 Connections Screw terminals Screw terminals Screw terminals Screw terminals Screw terminals Actuation Snap Action (M) Slow Action Snap Action (M) Slow Action Snap Action (M) Slow Action (T) Slow Action (T) Slow Action (T) Contacts 1 NO & 1 NC 1 NO & 2 NC 2 NO & 2 NC 1 NO 1 NO & 1 NC 2 NO 2 NO & 1 NC 1 NO & 3 NC 1 NC 3 NO & 1 NC 2 NC 3 NO 3 NC **Options** Overlaping slow contacts Overlaping slow contacts Overlaping slow contacts Extreme temp (T) Extreme temp (T) Overlaping slow contacts (U) (U) (U) Staggered slow contacts Staggered slow contacts Staggered slow contacts (U) (H) (H) (H) Magnetic blowout (C) Magnetic blowout (C) Magnetic blowout (C) **Actuators** S plunger S plunger S plunger S plunger S plunger 2S telescopic plunger K offset roller lever K offset roller lever K offset roller lever R roller plunger R roller plunger 2K rocking offset roller 2K rocking offset roller 2K rocking offset roller K offset roller lever K offset roller lever 3K angle roller lever 3K angle roller lever 3K angle roller lever J offset large roller lever J offset large roller lever H roller lever H roller lever H roller lever 2C fork lever 2C fork lever 2H resin leaf-spring 2H resin leaf-spring 2H resin leaf-spring L roller lever L roller lever 3H large roller on lever 3H large roller on lever 3H large roller on lever D roller long lever D roller long lever 4H spring rod on shaft 4H spring rod on shaft 4H spring rod on shaft 6H steel leaf-spring 6H steel leaf-spring 6H steel leaf-spring 7H adj lever with roller 7H adj lever with roller 7H adj lever with roller 8H roller on short lever 8H roller on short lever 8H roller on short lever 9H steel rod lever 9H steel rod lever 9H steel rod lever 10H adj plastic rod lever 10H adj plastic rod lever 10H adj plastic rod lever

T/M 422, 441, 452, 461 & 470

This series features 1, 2, 3, 4, & 6 contact configurations. Models for high/low temperature and tropical environments are optional. In addition, overlapping and staggered contacts are available on selected models. These switches are IP65 rated and have 2 or 4 (470 only) conduit entries.














(€ c(B) ss

	((C C IGUI
Series	T452	T461	T470	T/M064	T067
Material	Cast Iron	Cast Iron	Cast Iron	Cast Iron	Cast Iron
Dimensions	127 x 118 x 64 mm	155 x 118 x 64 mm	194 x 118 x 64 mm	156 x 111 x 149 mm	155 x 111 x 142 mm
IP Rating	IP65	IP65	IP65	IP65	IP65
Connections	Screw terminals	Screw terminals	Screw terminals	Screw terminals	Screw terminals
Actuation	Slow Action	Slow Action	Slow Action	Snap Action (M) Slow Action (T)	Slow Action
Contacts	1 NO & 2 NC 2 NO & 1 NC 2 NO 2 NC	2 NO & 2 NC 1 NO & 3 NC 3 NO & 1 NC 3 NO 3 NC	3 NO & 3 NC	3 NO, 3 NC 1 NO & 2 NC 2 NO & 1 NC 4 NO, 4 NC 1 NO & 3 NC 2 NO & 2 NC 3 NO & 1 NC	2 NC 1 NO & 1 NC 2 NO 1 NC left & 1 NC right 1 NO left & 1 NO right
Options	Extreme temp (T)	Extreme temp (T)	Extreme temp (T)	Extreme temp (T) Position latching (R)	Overlaping contacts (U) Staggered contacts (H)
Actuators	S plunger 2S telescopic plunger R roller plunger K offset roller lever J offset large roller lever 2C fork lever L roller lever D roller long lever	S plunger 2S telescopic plunger R roller plunger K offset roller lever J offset large roller lever 2C fork lever L roller lever D roller long lever	S plunger 2S telescopic plunger R roller plunger K offset roller lever J offset large roller lever 2C fork lever L roller lever D roller long lever	S plunger J offset roller lever X offset roller long lever	L roller lever V roller long lever C fork lever A roller lever 2A roller long lever Z long pull lever 2Z pull lever 4D forked offset roller

T/M 064, 067, 130, 136, 471, 035 & 250

These switches feature up to 10 contacts rated at 25 or 60 amps. A wide variety of options are available including high/low temperature models, overlapping and staggered contacts, latching contacts, and magnetic blow out contacts. Most are IP65 rated and have up to 4 conduit entries.





(€ ،⊕،



(€ ₀∰ು







Series	T130	T136	T/M471	T/M035	T/M250
Material	Cast Iron	Cast Iron	Cast Iron	Cast Iron	Cast Iron
Dimensions	236 x 135 x 120 mm	236 x 154 x 120 mm	194 x 123 x 130 mm	58 x 142 x 61.5 mm	103 x 180 x 100 mm
IP Rating	IP65	IP65	IP65	IP67	IP67
Connections	Screw terminals	Screw terminals	rew terminals Screw terminals		Screw terminals
Actuation	Slow Action	Slow Action	Snap Action (M) Slow Action (T)	Snap Action (M) Slow Action (T)	Snap Action (M) Slow Action (T)
Contacts	3 NO & 3 NC	3 NO 3 NC	2 NC left & 2 NC right 2 NO left & 2 NO right 3 NC left & 3 NC right 1NO/2NC left & 1NO/2NC right 2NO/1NC left & 2NO/1NC right 3 NO left & 3 NO right	1 NO & 1 NC 2 NO 2 NC	1 NO & 1 NC 2 NC 2 NC left & 2 NC right
Options	Overlaping slow contacts (U) Staggered slow contacts (H) Position latching (R)		Overlaping slow contacts (U) Staggered slow contacts (H) Position latching (R)	Overlaping slow contacts (U) Staggered slow contacts (H) Magnetic blowout (C)	Overlaping slow contacts (U) Magnetic blowout (C) Position latching (R) Extreme temp (T)
Actuators	L roller lever V roller long lever C fork lever A roller lever 2A roller long lever Z long pull lever 2Z pull lever 4D forked offset roller	L roller lever V roller long lever C fork lever A roller lever 2A roller long lever Z long pull lever 2Z pull lever 4D forked offset roller	L roller lever V roller long lever C fork lever A roller lever 2A roller long lever Z long pull lever 2Z pull lever 4D forked offset roller	2L roller lever	D roller lever

(€ ،⊕،

Special Limit Switches

Material handling applications often need special purpose switches for slack wire detection, belt alignment, or rotation applications such as gear or spindle switches. Many feature the heavy duty limit switch housings with uniquely designed actuators for these purposes.

Slack-wire switches monitor wire rope tension. With correct tension present, the switch is actuated. The actuator arm contains a heavy duty roller.

Belt alignment switches are actuated when the conveyor belt becomes misaligned. Depending on the plant arrangements, this signal can be used to switch the equipment off or to provide automatic correction of the belt alignment. The actuator arm contains a heavy duty roller and can be actuated to either side.

The MSP452 **rotating spindle switch** with snap-action insert is suitable for use in normal to average operating conditions in machine tools, cranes, and conveyors. Actuation of the switch is adjustable and can be set between 4 and 55 spindle revolutions, with a 5 revolution run-out.

Gear-switches are suitable for use in the most varied application. In studios and on stages, applications include the control and positioning of carriages, portals and bridges. An important field of application is for the monitoring and control of outriggers, trolleys and lifting movements for cranes. On industrial ovens, gear-switches are used on door and gate control systems. Further applications are to be found on waterways (control of weirs and locks), in environmental protection (sewage plants, flue gas treatment plants), greenhouses and sport stadiums (roof controls). These switches are available with a variety of cam styles which can be offset for timing of particular events.



	(C	(C	C € '(@)"	CE	C € '(@)"	(C
Series	T/M 441	M 330	T/M250	T/M441	G50	MSP452
Туре	Slack wire	Belt Alignment	Belt Alignment	Belt Alignment	Geared	Roating Spindle
Material	Cast iron	Die cast alloy	Cast iron	Cast iron	Die cast alloy	Cast iron
Dimensions	106 x 181 x 63 mm	40 x 76 x 40 mm	103 x 180 x 70 mm	106 x 99 x 63 mm	200 x 98 x 114 mm	118 x 174 x 64 mm
IP Rating	IP65	IP66	IP65	IP65	IP66	IP65
Connection	Screw Terminals	Screw Terminals	Screw Terminals	Screw Terminals	Screw Terminals	Screw Terminals
Actuation	Snap Action (M) Slow Action (T)	Snap Action	Snap Action (M) Slow Action (T)	Snap Action (M) Slow Action (T)	Snap Action (M, Z) Slow Action (T)	Snap Action
Contacts	1 NO & 1 NC	1 NO & 1 NC	1 NO & 1 NC 2 NO & 2 NC	1 Changover (M) 1 NO & 1 NC	1 to 4 NO 1 to 4 NC	2 NO & 2 NC
Notes		Rod lever with nylon roller	Lever arm with aluminum roller, several roller length available Extreme temp version (T)	Lever arm with aluminum roller, several roller length available Overlapping contacts (U) Extreme temp version (T)	Various cam shapes for varying switch travel. Additional gear ratios available.	Adjustable spindle revolutions

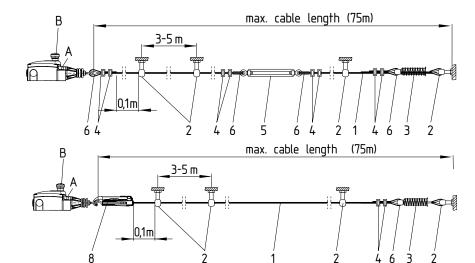
Pull-Wire Switches

The pull-wire switches are used to give signals to start machines and to open or close electrically driven doors, gates and barriers. These switches are manually operated by pulling the wire.

TQ200 & TQ700S Vertical mounting application



Typical horzontal mounting application



- Legend
- 1 Wire rope (STQ441-SC)
- 2 Eyebolt (STQ441-EB)
- 3 Spring (RZ-Spring)
- 4 Wire clamp (STQ441-CC)
- 5 Tensioner (STQ441-TB)
- 6 Wire thimble (STQ441-TH)
- 7 Shackle (S900-SH)
- 8 Rope tensioner (S900)
- A Position indicator
- B Reset button



(€









Series	TQ200	TQ700S	TQ700	TQ900	TQ441
Material	Light alloy die-cast	Thermoplastic	Thermoplastic	Zinc Die cast	Die cast alloy
Dimensions	60 x 250 x 32 mm	40.5 x 160 x 42.2 mm	40.5 x 160 x 42.2 mm	71.5 x 220.3 x 69.7 mm	106 x 99 x 63 mm
IP Rating	IP67	IP67	IP67	IP67	IP65
Connection	Screw Terminals	Screw terminals ST quick connect	Screw Terminals	Screw Terminals	Screw Terminals
Actuation	Slow Action	Slow action	Slow Action	Slow Action	Slow Action
Contacts	1 NC 1 NO / 1 NC	2 NO 1 NO / 1 NC 2 NC	2 NO 1 NO & 1 NC 2 NC	1 NO & 1 NC 2 NC 1 NO & 3 NC 2 NO & 2 NC 4 NC	2 NC
Notes	Vertical mount cable up to 3 m	Vertical mount With traction force	Cable up to 10 m	Cable up to 50 m	Cable up to 25 m Pushbutton or key reset

Pull-Wire Accessories

















STQ441-SC Red Cable

S900 Tensioner STQ441-EB Eyebolt

S900-SH Shackle

STQ441-TH Thimble

STQ441-CC Wire clamp

STQ441-TB Turnbuckle

RZ-Spring Tension spring

Magnetic Reed Switches

Schmersal offers a wide variety of magnetic reed switches, which actuate in the presence of a magnetic field. They are available in rectangular or cylindrical profiles, constructed from durable thermoplastics or robust metal housings for harsher environments.

These magnetic reed switches have been successfully applied as position sensors in elevators, suspension railways, amusement park rides, and on AGVs. A wide variety of actuators are available, based on desired sensing distance, housing material, and mounting type.







Tec.nicum Engineering Services

tec.nicum offers product- and manufacturer-neutral consultation on important matters relating to machine safety and work protection. Our TÜV Certified Functional Safety Engineers for Machinery can plan and realize complex solutions for safety around the world in close collaboration with clients.

The range of services offered by tec.nicum cover four segments:



academy

In the complex area of machine safety, it is important to stay ahead of the game. To do this, we offer a variety of opportunities through our tec.nicum academy: With a comprehensive range of training courses on numerous topics, including General Machine Safety, ISO13849, Safety Circuits and Wiring, and Understanding and Conducting Risk Assessments; with customer specific in-house training seminars; and webinars.



engineering

tec.nicum engineering supports the client in the development of new machines and systems or the modification of existing machines and systems so that, even from the projection phase, machine safety is implemented as efficiently as possible. Specialists in this area accompany the whole process, from initial planning talks to the definition of requisite safety elements to safety testing and inspection of the overall installation as well as handover of the complete project documentation.



tec.nicum

excellence in safety

technical

With regard to technical support, our experts provide safety appraisals and check conformity with applicable legislation and standards of machine safety and work protection. From the results of these investigations, they derive manufacturer-neutral recommendations for action and corrective measures with the aim of configuring the systems in accordance with the relevant directives. All the results of the investigations are fed into a comprehensive final report.



integration

The experts at tec.nicum have built up extensive experience from projects in industries such as the packaging, food processing, automotive, construction, paper manufacture, metal processing, chemicals and pharmaceuticals. They install safety switchgear and sensors and also take account of special features, such as explosive areas. Furthermore, they can assist in the parametrization, programming and installation of complex components such as optoelectronic safety products and programmable safety controllers.



15 Skyline Drive Hawthorne, NY 10532

Tel: 914-347-4775 Fax: 914-347-1567

E-mail: salesusa@schmersal.com

www.schmersalusa.com



Canada

29 Centennial Road, Unit 1 Orangeville, ON L9W 1R1

Tel: 519-307-7540 Fax: 519-307-4775

E-mail: salescanada@schmersal.com

www.schmersalcanada.ca